December 2022

Hoboken Market Insights

Hoboken

DECEMBER 2022

UNDER CONTRACT

UNITS SOLD

36

\$1.0M

\$862K

40

\$983K

\$741K

Total **Properties** Average Price

Median Price

Total **Properties**

Average Price

Price

-64% Decrease From Dec 2021

Dec 2022

Decrease From Dec 2021

Increase From Dec 2021

Increase From Dec 2021

Increase From Dec 2021

Dec 2021

Increase From Dec 2021

% Chanae

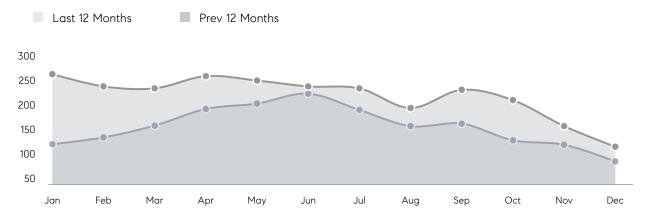
Property Statistics

| | | Dec 2022 | Dec Zozi | % Change |
|----------------|--------------------|-------------|-------------|----------|
| Overall | AVERAGE DOM | 27 | 34 | -21% |
| | % OF ASKING PRICE | 98% | 100% | |
| | AVERAGE SOLD PRICE | \$983,453 | \$889,525 | 10.6% |
| | # OF CONTRACTS | 36 | 74 | -51.4% |
| | NEW LISTINGS | 12 | 53 | -77% |
| Houses | AVERAGE DOM | 7 | 8 | -12% |
| | % OF ASKING PRICE | 105% | 98% | |
| | AVERAGE SOLD PRICE | \$3,450,000 | \$2,145,000 | 61% |
| | # OF CONTRACTS | 2 | 1 | 100% |
| | NEW LISTINGS | 1 | 1 | 0% |
| Condo/Co-op/TH | AVERAGE DOM | 28 | 35 | -20% |
| | % OF ASKING PRICE | 97% | 100% | |
| | AVERAGE SOLD PRICE | \$920,209 | \$866,699 | 6% |
| | # OF CONTRACTS | 34 | 73 | -53% |
| | NEW LISTINGS | 11 | 52 | -79% |
| | | | | |

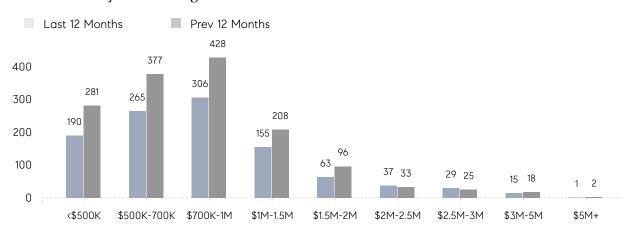
Hoboken

DECEMBER 2022

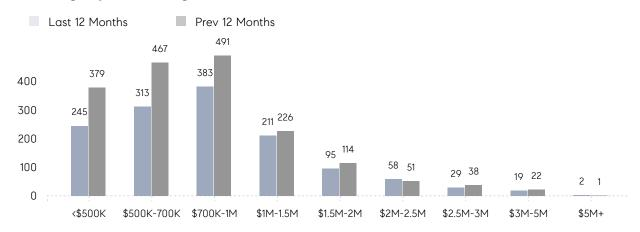
Monthly Inventory



Contracts By Price Range



Listings By Price Range



COMPASS



Compass makes no representations or warranties, express or implied, with respect to future market conditions or prices of residential product at the time the subject property or any competitive property is complete and ready for occupancy or with respect to any report, study, finding, recommendation or other information provided by Compass herein. Moreover, no warranty, express or implied, is made or should be assumed regarding the accuracy, adequacy, completeness, legality, reliability, merchantability or fitness for a particular purpose of any information, in part or whole, contained herein. All material is presented with the understanding that Compass shall not be deemed to provide legal, accounting or other professional services. This is not intended to solicit the purchase or sale of any property. Any and all such warranties are hereby expressly disclaimed. Equal Housing Opportunity.

© Compass. All Rights Reserved. This information may not be copied, used or distributed without Compass' consent.